2023 Leapfrog Hospital Survey Town Hall Call

April 13, 2023



Webinar Reminders

Accessing the Audio

- If you are using computer audio, please select that option in the audio options pop up.
- If you are joining by phone, please dial in using the Toll Free 800 number provided. Then enter the Meeting ID when prompted, then your Participant ID.
 - The Meeting ID can be found in the confirmation email or in the Zoom meeting by clicking the audio button in the bottom left-hand corner.
 - The Participant ID can be found in the audio options in the bottom left-hand corner.
 - If you forgot to enter the Participant ID when dialing in, please dial # then your Participant ID again followed by #.

Use of the Zoom Chat Function

• The Town Hall Call includes a live Q&A during the presentation; therefore, we do not monitor the chat for questions. Please reserve the Zoom Chat Function for reporting technical issues only.

Accessing the Slides & Recording


• Following each session, a copy of the slides and recording will be posted and available for download on the Leapfrog website here: <u>https://www.leapfroggroup.org/survey-materials/town-hall-calls</u>



Q & A

Participants will be able to ask questions during the presentation. Please select the Q&A icon at

the bottom of your screen:



- Once the icon has been selected a Q&A box will appear for you to type your questions.
- All participants will be able to view the questions and answers during the duration of the webinar.
 - You will be receiving responses in real time from a member of our team.
 - We will include a transcript of the Q&A on the Leapfrog website here: <u>https://www.leapfroggroup.org/survey-materials/town-hall-calls</u>
 - Some questions may be answered live please pay close attention.

Following the presentation we will have a live Q&A session. Please use the Raise Hand icon at the

bottom of your screen:



• Once the icon has been selected you will be placed in the queue. When it is your turn to ask your question, you will receive a prompt from the host asking you to unmute yourself.





Leapfrog Hospital Survey Overview



Annual Survey Process

August - September:

Survey team and expert panelists set goals, review latest measures, review changes to endorsement status, consider member and hospital recommendations from the previous year.

November:

Publish proposed changes for a 30-day public comment period. Hospitals and other stakeholders are invited to share comments and feedback on the proposed changes for the new Survey. This year we received nearly 200 comments.

January:

Pilot test the new Survey with ~30 hospitals and health systems nationwide. Participating hospitals are asked to test a draft of the Survey and scoring algorithms (hard copies only) and provide feedback.

February – March:

Online Survey Tool is programmed, and Survey materials are updated. Leapfrog publishes a Summary of Changes.



Goals for the Hospital Survey

Expand the Survey to more hospitals by including measures that are relevant to rural, urban, and pediatric hospitals.

Keep the reporting burden as low as possible by continuing to align with other <u>national performance</u> <u>measurement initiatives</u> (such as the CDC/NHSN, CMS, The Joint Commission, and applicable registries such as STS and VON).

Include cutting-edge measures that improve the safety, quality, and efficiency of care delivery.

Maintain a consistent measurement structure so hospitals can use their Survey Results for benchmarking and for improvement purposes.

Work to ensure that Survey Results are used by employers, purchasers, and payors in value-based payment programs.



Content Overview

The Survey includes 9 sections, and each of the sections is organized in the same format in the hard copy of the Survey and the Online Hospital Survey Tool, unless otherwise noted:

- <u>General information</u> about The Leapfrog Group standard [hard copy only].
- **<u>Reporting periods</u>** to provide hospitals with specific periods of time for each set of questions.
- <u>Survey questions</u> which may include references to endnotes. The Survey questions and endnotes match the Online Hospital Survey Tool exactly.
- <u>Affirmation of accuracy</u> by your hospital's CEO/Chief Administrative Officer or by an individual that has been designated by the hospital CEO. These statements affirm the accuracy of your hospital's responses.
- <u>Reference Information</u> which includes 'What's New' and 'Change Summaries,' important measure specifications, answers to frequently asked questions, and other notes that must be carefully reviewed before providing responses to any of the Survey questions [hard copy only].

THELEAPFROGGROUP

SURVEY SECTION

Profile

- **1** Basic Hospital Information
- 2 Medication Safety
- 3 Adult and Pediatric Complex Surgery
- 4 Maternity Care
- **5 ICU Physician Staffing**
- 6 Patient Safety Practices
- 7 Managing Serious Errors
- 8 Pediatric Care
- 9 Outpatient Procedures



Submission Guidelines



Submission Requirements for 2023

Section 1 Basic Hospital Information, as well as Section 2 Medication Safety (which now includes CPOE, BCMA, and Med Rec), Section 4 Maternity Care, Section 5 ICU Physician Staffing, Section 6 Patient Safety Practices, and Section 7 Managing Serious Errors are required to submit a Survey via the Online Hospital Survey Tool.

Hospitals are strongly urged to submit <u>all</u> sections of the Leapfrog Hospital Survey and can indicate within a section if a measure does not apply.

The CPOE Evaluation Tool is included in Section 2 of the Leapfrog Hospital Survey for adult and general hospitals and will be accessible from the Survey Dashboard once a hospital has completed the **Profile section**.



June 22 First NHSN Group Deadline

Hospitals that join Leapfrog's NHSN Group by June 22, provide a valid NHSN ID in the Profile, and submit the Leapfrog Hospital Survey by June 30, will have data available prior to public reporting on their Hospital Details Page starting on July 12. Results will be publicly reported on July 25.

More information about deadlines to join Leapfrog's NHSN Group is available on the Join NHSN Group webpage.

June 30 Submission Deadline

Hospitals that submit a Survey by June 30 will have their Survey Results <u>publicly reported</u> on July 25. After July, Survey Results are updated on the fifth business day of the month to reflect Surveys (re)submitted by the end of the previous month.

Hospitals that do not submit a Survey by June 30 will be publicly reported as "Declined to Respond" until a Survey has been submitted.



July 12 Hospital Details Page Live

Hospitals that submit a Survey by June 30 will be able to view their Survey Results on their confidential <u>Hospital Details Page</u> on July 12. This includes NHSN Data for the five HAI measures, VON data for the Death or Morbidity measure (if applicable), and CMS outpatient data for OP-32 (if applicable).

After July 12, the Hospital Details Pages are updated on the fifth business day of the month to reflect Surveys (re)submitted by the end of the previous month.

July 25 Survey Results Publicly Reported

Hospitals that submit a Survey by June 30 will have their Survey Results <u>publicly reported</u> on July 25. After July, Survey Results are updated on the fifth business day of the month to reflect Surveys (re)submitted by the end of the previous month.



August 31 Top Hospital Deadline

Hospitals that would like to be eligible to receive a Leapfrog Top Hospital Award must submit a Survey, including all applicable sections, by August 31.

August 31 Data Snapshot Date for the Fall 2023 Safety Grade

This is the date that Leapfrog will obtain the public data (i.e., download data published by CMS or submitted via the Leapfrog Hospital Survey) to calculate the fall 2023 Hospital Safety Grades. All data, including Survey Results, must be finalized by this date.



November 30 Late Submission & Performance Update Deadline

The 2023 Leapfrog Hospital Survey will close to new submissions, and re-submissions that reflect updates to performance, at midnight ET on November 30. No new Surveys, new Survey sections, or performance updates to previously submitted Surveys can be submitted after this deadline. In addition, the CPOE Evaluation Tool will go offline at midnight ET on November 30.

Only hospitals that have submitted a Survey by November 30 will be able to log in to the Online Survey Tool to make data entry corrections (i.e., correct data entry errors) or reporting corrections (i.e., in response to Leapfrog's Extensive Monthly Data Review) to previously submitted sections during the months of December and January. Performance updates submitted after November 30 will not be scored or publicly reported.

January 31 Corrections Deadline

Hospitals that need to make data entry corrections (i.e., correct data entry errors) or reporting corrections (i.e., in response to Leapfrog's Extensive Monthly Data Verification) to previously submitted 2023 Leapfrog Hospital Surveys must make necessary updates and re-submit the entire Survey by January 31, 2024. Hospitals will not be able to make changes or re-submit their Survey after this date.

More information is available on the Deadlines webpage.



Ensuring Data Accuracy

Leapfrog has several protocols in place to ensure the accuracy of the Survey responses submitted via the Online Survey Tool, including:

- Affirmations
- Warnings in the Online Survey Tool
- Extensive Monthly Data Verification
- Monthly Documentation Requirements
- Virtual On-Site Data Verification

Review Leapfrog's protocols on the Data Accuracy webpage.





What's New in 2023: Key Updates



Structural Updates

Section Updates

Availability of Take CPOE Tool Button

Download CPT Code Workbook



Section Updates

We moved all inpatient medication safety measures to Section 2: Medication Safety. The updated section now includes the following subsections:

- Section 2A: Computerized Physician Order Entry (CPOE)
- Section 2B: EHR Application Information
- Section 2C: Bar Code Medication Administration (BCMA)
- Section 2D: Medication Reconciliation

We moved the Nurse Staffing and Skill Level measures (Total Nursing Care Hours per Patient Day, RN Hours per Patient Day, Nursing Skill Mix, and Percentage of RNs who are BSN-Prepared) to Section 6C: Nursing Workforce. Section 6: Patient Safety Practices now includes the following subsections:

- Section 6A: NQF Safe Practice #1 Culture of Safety Leadership Structures and Systems
- Section 6B: NQF Safe Practice #2 Culture Measurement, Feedback, and Intervention
- Section 6C: Nursing Workforce (which includes Total Nursing Care Hours per Patient Day, RN Hours per Patient Day, Nursing Skill Mix, Percentage of RNs who are BSN-Prepared, and NQF Safe Practice #9 – Nursing Workforce)
- Section 6D: Hand Hygiene



Availability of Take CPOE Tool Button

With the change to the structure of Section 2, we are making the CPOE Evaluation Tool available immediately upon completion of the Hospital Profile.

This allows adult and general hospitals to complete a CPOE Test at their earliest convenience, without having to first complete and affirm Section 2.

Although hospitals may complete the CPOE Evaluation Tool early, CPOE Test results will continue to be scored and publicly reported only once the Survey has been submitted.



Download CPT Code Workbook

Hospitals will first need to accept the AMA's Terms of Use and download the CPT Code Workbook before accessing Section 9: Outpatient Procedures.

Look for the CPT workbook button on the Survey Dashboard next to Section 9.

Hospitals are still only required to complete the Terms of Use once per Survey Cycle (April 1 – November 30).



Section 1 Basic Hospital Information

Scoring and Public Reporting for Informed Consent



Informed Consent – Only Six (6) Questions Used in Scoring and Public Reporting

The following six questions, identified by the expert panel as being the most relevant to patients and family caregivers, will be scored and publicly reported in 2023:

- One (1) question from the Policies and Training domain that focuses on staff training on the hospital's informed consent policies.
- Three (3) questions from the Content of the Informed Consent Forms domain that focus on: detailing expected difficulties with the procedure; naming individuals who will be involved with the procedure, including trainees and assistants; and ensuring consent forms are at a 6th grade reading level.
- Two (2) questions from the Process for Gaining Informed Consent domain that focus on providing medical interpretation in the patient/legal guardian's preferred language, where needed, when discussing informed consent and using the "teach back method" with patients to ensure they understand what is being explained to them.



Informed Consent – Optional and Removed Questions

We are **removing** questions focused on the hospital having a written policy on informed consent, the hospital explicitly offering patients the opportunity for a care partner to participate in the informed consent process, and the use of high-quality decision aids when discussing treatment options.

We are **retaining** several questions from the 2022 Leapfrog Hospital Survey but making them <u>optional and for</u> <u>fact finding purposes only</u>; they will not be scored or publicly reported in 2023. As we conduct additional research on these and other important, evidence-based practices related to the informed consent process, additional questions may be scored and publicly reported in the future.



Informed Consent – Scoring

Informed Consent Score (Performance Category)	Meaning that			
Achieved the Standard (4 bars)	The hospital responded "yes, all forms are written at a 6th grade reading level or lower" to question #4 and then "yes" to the remaining five questions in Policies and Training (question #1), Content of Informed Consent Forms (questions #2-3), and Process for Gaining Informed Consent (questions #5-6).			
Considerable Achievement (3 bars)	The hospital responded "yes, all forms are written at a 6th grade reading level or lower" and then "yes" to at least four additional questions in Policies and Training (question #1), Content of Informed Consent Forms (questions #2-3), and Process for Gaining Informed Consent (questions #5-6). OR The hospital responded that "at least one form is written at a 6 th grade reading level or lower" and then "yes" to the five remaining questions in Policies and Training (question #1), Content of Informed Consent Forms (questions #2-3), and Process for Gaining Informed Consent (questions #5-6).			

ome Achievement (2 bars)	The hospital responded "yes, all forms are written at a 6th grade reading level or lower" OR "at least one form is written at a 6 th grade reading level or lower" and then "yes" to at least three additional questions in Policies and Training (question #1), Content of Informed Consent Forms (questions #2-3), and Process for Gaining Informed Consent (questions #5-6).		
	The hospital responded "No forms are written at a 6th grade reading level or lower" but responded "yes" to at least four questions in Policies and Training (question #1), Content of Informed Consent Forms (questions #2-4), and Process for Gaining Informed Consent (questions #5-6).		
Limited Achievement (1 bar)	The hospital responded to all the questions in this section, but it does not yet meet the criteria for Some Achievement.		



Section 2 Medication Safety

CPOE Evaluation Tool



CPOE Evaluation Tool – Adult Inpatient Test

Leapfrog moved the CPOE Tool to a new platform in September 2022. As a result, all hospitals are urged to take a Sample Test before attempting an Adult Inpatient Test.

Additionally, several content updates have been implemented:

- We updated the Test Order library based on the latest published literature
- We are removing the Drug Allergy Order Checking Category due to sustained high performance in this category across all hospitals over multiple years
- We combined the Drug Dose (Single) and Drug Dose (Daily) Order Checking Categories into a single Order Checking Category renamed Excessive Dose which includes both single and daily dose testing scenarios

Although the total number of Test Orders is decreasing, there are no changes to the scoring algorithm for the Adult Inpatient Test.



Section 3 Adult and Pediatric Complex Surgery

New Procedure Codes for Outpatient Bariatric Surgery

Updating Sampling Instructions for the Safe Surgery Checklist Measure



New Procedure Codes for Outpatient Bariatric Surgery

Leapfrog expanded the list of procedure codes for Bariatric Surgery for Weight Loss to include **outpatient procedures** captured using Current Procedural Terminology (CPT) codes.

Due to the American Medical Association's Terms of Use, hospitals must complete the Terms of Use via the Online Survey Tool to access the CPT Codes.

There are no updates to the hospital (50 cases per year) or surgeon volume (20 cases per year) standards.

We are also adding this procedure to Leapfrog's Ambulatory Surgery Center (ASC) Survey and in 2024, Bariatric Surgery will be added to the Procedure Search on Leapfrog's Rating's Website.



Updating Sampling Instructions for the Safe Surgery Checklist Measure

Leapfrog increased the audit requirement from 15 sampled cases to 30 sampled cases for hospitals only submitting Section 3 and not also submitting Section 9: Outpatient Procedures.

Hospitals that submit **both** Sections 3 and 10 should continue to audit 15 complex surgical cases and 15 outpatient surgical cases.

For hospitals conducting the audit to assess compliance with the Safe Surgery Checklist, Leapfrog is adding a question asking if the hospital performed an in-person observational audit, a retrospective audit of medical records or EHR data, or both.

We will be sending out monthly documentation requests for this measure – maintain copies of your Checklist Workbooks and other documentation.



Section 4 Maternity Care

Maternity Services Questions

Optional, Stratified C-Section Rate Questions



Maternity Service Questions

Leapfrog has added new questions regarding service offerings that will be used for **public reporting** in 2023.

The new questions focus on the availability of midwives and doulas, breastfeeding support, vaginal delivery after cesarean section, and postpartum tubal ligation.



Optional, Stratified C-Section Rate Questions

Leapfrog has added a set of **optional fact-finding questions** to this subsection to collect cesarean birth rates stratified by racial and ethnic category.

Hospitals are asked to provide numerators and denominators for the cesarean birth measure for each of the following racial and ethnic categories:

- Non-Hispanic White
- Non-Hispanic Black
- Non-Hispanic American Indian or Alaska Native
- Non-Hispanic Asian or Pacific Islander
- Hispanic
- Non-Hispanic Other (including two or more races)
- Unknown

Hospitals that are already stratifying this data for US News and World Reports or the California Maternal Quality Care Collaborative can use those data when responding to the Survey. See measure specifications for more information.



Section 6 Patient Safety Practices

Scoring and Public Reporting of Nurse Staffing and Skill Mix Measures



Scoring and Public Reporting of Nurse Staffing and Skill Mix Measures

Leapfrog is scoring and publicly reporting results for four Nurse Staffing and Skill Level measures:

- Total Nursing Care Hours per Patient Day
- RN Hours per Patient Day
- Nursing Skill Mix
- Percentage of RNs who are BSN-Prepared

All four measures will be publicly reported on the Survey Results Website at <u>https://ratings.leapfroggroup.org</u>.

ONLY Total Nursing Care Hours per Patient Day and RN Hours per Patient Day will be added to the Hospital Safety Grade methodology and the Value-Based Purchasing Program methodology this year.



Scoring and Public Reporting of Nurse Staffing and Skill Mix Measures

Leapfrog is only maintaining five (5) of the seventeen (17) NQF Safe Practice 9 elements not directly captured through the Nurse Staffing and Skill Level measures:

- 9.2a: held nursing leadership directly accountable for improvements in performance through performance reviews or compensation.
- 9.2b: included nursing leadership as part of the hospital senior administrative leadership team.
- 9.2d: held the board (governance) and senior administrative leadership accountable for the provision of financial resources to ensure adequate nurse staffing levels.
- 9.3d: budgeted financial resources for balancing staffing levels and skill levels to improve performance.
- 9.4a: developed a staffing plan, with input from nurses, to ensure that adequate nursing staff-to-patient ratios are achieved.

Hospitals recognized as an American Nurses Credentialing Center (ANCC) Magnet[®] hospital or a 2020 Pathway to Excellence[®] hospital will receive full credit for the five practice elements.

However, NQF Safe Practice #9 is not being scored and publicly reported as a stand-alone measure.

Instead, the NQF Safe Practice #9 – Nursing Workforce measure will only be used in scoring if the hospital scores in the bottom performance category ("Limited Achievement") on the Nurse Staffing and Skill Mix measures (Total Nursing Care Hours per Patient Day, RN Hours per Patient Day, and Nursing Skill Mix) to bump the hospital's performance category up from "Limited Achievement" to "Some Achievement."



Total Nursing Care Hours per Patient Day

The sum of the "Total number of productive hours worked by **employee or contract nursing staff** with direct patient care responsibilities" across all medical, surgical, and med/surg and all four quarters divided by the sum of the "Total number of patient days" across all medical, surgical, and med/surg and all four quarters.

To calculate the 50th, 25th, and 10th percentiles used in scoring, hospitals will be placed in one of five cohorts based on Teaching Designation reported on the 2022 Patient Safety Component - Annual Hospital Survey in NHSN and the number of staffed beds reported in Section 1A Basic Hospital Information:

- Small Teaching (< 500 staffed beds)
- Large Teaching (> 499 staffed beds)
- Non-teaching (includes hospitals that do not join Leapfrog's NHSN Group)
- Pediatric
- Critical access hospital

For the purposes of scoring, hospitals are only compared to other hospitals within the same cohort.

Percentiles will be calculated based on the results from 2023 Leapfrog Hospital Surveys submitted as of June 30, 2023.



Total Nursing Care Hours per Patient Day

	Total Nursing Care Hours per	ent Day Score Meaning that			
	(Performance Category)				The hospital's total nursing care hours per patient day is less than the
	Achieved the Standard	The hospital's total nursing care hours per patient day is <u>greater than</u> or equal to the 50th percentile (where higher is better) for that hospital's cohort (small teaching, large teaching, non-teaching, pediatric, or critical access hospital).	<u>ian</u>	Some Achievement (alternative)	10th percentile (where higher is better) for that's hospital cohort (small teaching, large teaching, non-teaching, pediatric, or critical access hospital).
		pediatric, or critical access hospital).		,, ,	AND
	Considerable Achievement	The hospital's total nursing care hours per patient day <u>is less than the</u> <u>50th percentile but greater than or equal to the 25th percentile</u> (where higher is better) for that's hospital cohort (small teaching, large teaching, non-teaching, pediatric, or critical access hospital).			The hospital achieved Leapfrog's standard for National Quality Forum (NQF) Safe Practice #9 – Nursing Workforce.
					The hospital's total nursing care hours per patient day is less than the 10th percentile (where higher is better) for that's hospital cohort
		The hospital's total nursing care hours per patient day is less than the 25th percentile but greater than or equal to the 10th percentile		Limited Achievement	(small teaching, large teaching, non-teaching, pediatric, or critical access hospital).
Some Achievement	(where higher is better) for that's hospital cohort (small teaching, large teaching, non-teaching, pediatric, or critical access hospital).			OR	
	OR			The hospital did not measure.	
		The hospital's responses did not pass Leapfrog's Extensive Monthly Data Verification Process.		Does Not Apply	The hospital does not have any Medical, Surgical, or Med-Surg Units.
					-



RN Hours per Patient Day

The sum of the "Total number of productive hours worked by <u>**RN nursing staff**</u> with direct patient care responsibilities" across all medical, surgical, and med/surg and all four quarters divided by the sum of the "Total number of patient days" across all medical, surgical, and med/surg and all four quarters.

To calculate the 50th, 25th, and 10th percentiles used in scoring, hospitals will be placed in one of five cohorts based on Teaching Designation reported on the 2022 Patient Safety Component - Annual Hospital Survey in NHSN and the number of staffed beds reported in Section 1A Basic Hospital Information:

- Small Teaching (< 500 staffed beds)
- Large Teaching (> 499 staffed beds)
- Non-teaching (includes hospitals that do not join Leapfrog's NHSN Group)
- Pediatric
- Critical access hospital

For the purposes of scoring, hospitals are only compared to other hospitals within the same cohort.

Percentiles will be calculated based on the results from 2023 Leapfrog Hospital Surveys submitted as of June 30, 2023.



RN Hours per Patient Day

RN Hours per Patient Day Score (Performance Category)	Meaning that
Achieved the Standard	The hospital's RN hours per patient day is <u>greater than or equal to the</u> <u>50th percentile</u> (where higher is better) for that hospital's cohort (small teaching, large teaching, non-teaching, pediatric, or critical access hospital).
Considerable Achievement	The hospital's RN hours per patient day is <u>less than the 50th percentile</u> <u>but greater than or equal to the 25th percentile</u> (where higher is better) for that's hospital cohort (small teaching, large teaching, non-teaching, pediatric, or critical access hospital).
Some Achievement	The hospital's RN hours per patient day <u>is less than the 25th percentile</u> <u>but greater than or equal to the 10th percentile</u> (where higher is better) for that's hospital cohort (small teaching, large teaching, non-teaching, pediatric, or critical access hospital).
	OR The hospital's responses did not pass Leapfrog's Extensive Monthly Data Verification Process.

Some Achievement (alternative)	The hospital's RN hours per patient day is <u>less than the 10th percentile</u> (where higher is better) for that's hospital cohort (small teaching, large teaching, non-teaching, pediatric, or critical access hospital). AND
	The hospital achieved Leapfrog's standard for National Quality Forum (NQF) Safe Practice #9 – Nursing Workforce.
Limited Achievement	The hospital's RN hours per patient day is less than the 10th percentile (where higher is better) for that's hospital cohort (small teaching, large teaching, non-teaching, pediatric, or critical access hospital).
	OR
	The hospital did not measure.
Does Not Apply	The hospital does not have any Medical, Surgical, or Med-Surg Units.



Nursing Skill Mix

The "Total number of productive hours worked by RN nursing staff with direct patient care responsibilities" across all medical, surgical, and med/surg units and all four quarters divided by the "Total number of productive hours worked by employee or contract nursing staff with direct patient care responsibilities" across all medical, surgical, and med/surg units and all four quarters.

To calculate the 50th, 25th, and 10th percentiles used in scoring, Leapfrog places hospitals into one of five cohorts based on teaching designation reported in the 2022 Patient Safety Component - Annual Hospital Survey in NHSN and number of staffed beds reported in Section 1A Basic Hospital Information:

- Small Teaching (< 500 staffed beds)
- Large Teaching (> 499 staffed beds)
- Non-teaching (includes hospitals that do not join Leapfrog's NHSN Group)
- Pediatric
- Critical access hospital

Hospitals are only compared to hospitals within the same cohort.

Percentiles will be calculated based on the results from 2023 Leapfrog Hospital Surveys submitted as of June 30, 2023.



Nursing Skill Mix

Nursing Skill Mix Score (Performance Category)	Meaning that
Achieved the Standard	The hospital's percentage of total productive nursing hours worked by RN nursing staff is greater than or equal to the 50 th percentile (where higher is better) for that hospital's cohort (small teaching, large teaching, non-teaching, pediatric, or critical access hospital).
Considerable Achievement	The hospital's percentage of total productive nursing hours worked by RN nursing staff is <u>less than the 50th percentile but greater than or equal to the 25th percentile</u> (where higher is better) for that hospital's cohort (small teaching, large teaching, non-teaching, pediatric, or critical access hospital).
Some Achievement	The hospital's percentage of total productive nursing hours worked by RN nursing staff is less than the 25 th percentile but greater than or equal to the 10 th percentile (where higher is better) for that hospital's cohort (small teaching, large teaching, non-teaching, pediatric, or critical access hospital).
	OR The hospital's responses did not pass Leapfrog's Extensive Monthly Data Verification Process.

Some Achievement (alternative)	The hospital's percentage of total productive nursing hours worked by RN nursing staff is <u>less than the 10th percentile</u> (where higher is better) for that hospital's cohort (small teaching, large teaching, non-teaching, pediatric, or critical access hospital) AND The hospital achieved Leapfrog's standard for National Quality Forum (NQF) Safe Practice #9 - Nursing Workforce.
Limited Achievement	The hospital's percentage of total productive nursing hours worked by RN nursing staff is <u>less than the 10th percentile</u> (where higher is better) for that hospital's cohort (small teaching, large teaching, non-teaching, pediatric, or critical access hospital). OR The hospital did not measure.
Does Not Apply	The hospital does not have any Medical, Surgical, or Med-Surg Units.



Percentage of RNs who are BSN-Prepared

The "Total number of employed RN nursing staff at the hospital with direct patient care responsibilities" divided by the "Total number of employed RN nursing staff at the hospital with direct patient care responsibilities who have a BSN degree or higher (e.g., MSN, DNP, and PhD)."

Percentage of RNs who are BSN-prepared <u>Score</u> (Performance Category)	Percentage of BSN-prepared RNs
Achieved the Standard	>= 80%
Considerable Achievement	> 50% and <= 79%
Some Achievement	> 20% and <= 49%
Limited Achievement	<= 20% or the hospital did not measure





How Survey Results are Used



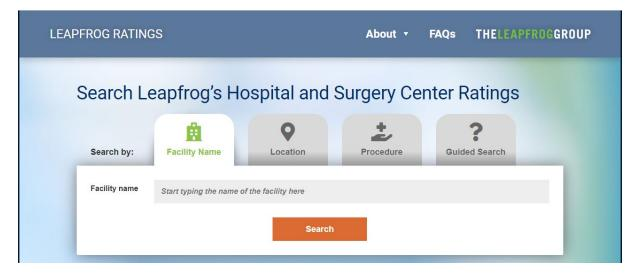
Public reporting

- Leapfrog's purchaser and employer members use the Survey Results to:
 - Educate and inform their health plan enrollees
 - Recognize and acknowledge hospitals and ASCs that achieve our national standards
 - Negotiate contracts with their health plans (i.e., ensure Survey Results will be embedded in member tools) and hospitals and ASCs (i.e., direct contracting)
- Consumers use Leapfrog's free public reporting website to compare hospitals and ambulatory surgery centers.
- Health plans, transparency vendors, and others that use Survey Results to design consumer education tools, perform market analysis, or inform contracting decisions, must license the data from The Leapfrog Group for a fee.
- The revenue from data licenses is used to support the ongoing administration of the Leapfrog Surveys and Leapfrog's data dissemination efforts.



Public Reporting – <u>ratings.leapfroggroup.org</u>

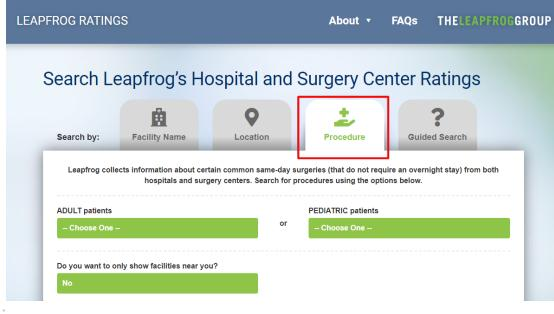
- Users can search for hospitals and surgery centers by name, location, procedure type, or use the guided search function
- As a reminder, hospitals and ASCs that don't submit a Survey by June 30 will be publicly reported as Declined to Respond starting in July





Public Reporting – Procedure Search

• Users can search for hospitals and/or ASCs that perform the adult and pediatric same day surgeries included on the Surveys





Public Reporting – Select Facilities

The Leapfrog Group 2021 Survey Results								
Compare selected facilities		ies Edmonds Center for Outpatient Surgery	3 Eastside Surgery Center St. Michael Medical Center					
	\$	Edmonds Center for Outpatient Surgery 7320 216th St Sw, Suite 320 Edmonds, Washington 98026 View Surgery Center Ratings	13.6 miles					
V	\$	Eastside Surgery Center 1301 4th Ave Nw, Suite 201 Issaquah, Washington 98027-8985 View Surgery Center Ratings	14.2 miles					
	H	St. Michael Medical Center 1800 NW Myhre Rd Silverdale, Washington 98383 View Hospital Ratings	16.3 miles					

Users can also compare up to three hospitals and/or ASCs at a time



Public Reporting – Compare Results

	S	Edmonds Center for Outpatient Surgery	S Eastside Surgery Center	B St. Michael Me Center	<u>dical</u>		
Show all							
Elective Outpatient Surge	ry <mark>- A</mark> dı	ılt					
Elective Outpatient Surge	ry - Pec	liatric					
Care for Elective Outpatie	nt Surg	ery Patients					
Measure name	Facility's progress toward meeting Leapfrog's standard						
Elective Outpatient Surgery Recovery Staffing - Adult	АСН	IEVED THE STANDARD	ACHIEVED THE STANDARD	ACHIEVED THE STAND	ARD		
Elective Outpatient Surgery Recovery Staffing - Pediatric	АСН	IEVED THE STANDARD	ACHIEVED THE STANDARD	ACHIEVED THE STAND	ARD		
Safe Surgery Checklist - Elective Outpatient Surgery	ACH		ACHIEVED THE STANDARD				



Competitive Benchmarking Reports

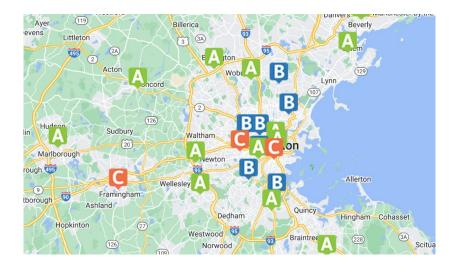
- Hospitals that submit a Leapfrog Hospital Survey by the June 30 Submission Deadline will receive a Free Summary Competitive Benchmarking Report.
- Obtain more information about Competitive Benchmarking Reports, the Leapfrog Value-Based Purchasing Program Methodology, and more detailed performance reports on the <u>Competitive</u> <u>Benchmarking webpage</u>.

PROGRAM POWERED PROGRAM		BREAKDO BY MEASU	MY BREAKDOWN THIS HOSPITAL'S RE BY DOMAIN VEP VALUE SCORE	PAST	VEP PROGRAM OVERVIEW		HOW TO USE THIS REPORT
akdown by M	easu	re (Pa	ae 1 of 2)	VBP M	EASURE SCORE COM	PARED TO P	LATIONAL AVER
easure Scores and VBP Measure 1 al, state, and cohort averages for 1	Weights for benchmarki	each of the ming.	neasures that apply to this hospital are shown here, alongsid		# 10 > 10	Points Bette Points Points Wors Available	er or Top Perform
are weighted based on the following	g criteria: Vo	lume (number	b the Leapfrog VBP Program [™] methodology. The measures within of patients impacted by the measure), Harm (severity of harm be	ing PENDIN	GVERIFICATION Per	ding Leapfro	g Verification
			lines being measured), and Resource Use (excess costs related this hospital based on the data available from this Survey.	to the		IPLE STATE	
ej. Welgills für eden messare und s	SECTION CONTRACT	are spreame a	uns nuspital bases on sile data teranture worr one overeg-				
					BE	NCHMAR	rs
DOMAIN	DOMAIN WEIGHT	MEASURE WEIGHT	MEASURE	2021 VBP MEASURE SC	NATIONAL	STATE N=28	COHORT N=31
		5.87%	Computerized Physician Order Entry (CPOE)	100	96	96	100
Medication Safety	15.00%	5.22%	Bar Code Medication Administration (BCMA)	100	89	92	89
		3.91%	Medication Reconciliation	65	62	77	67
		3.97%	ICU Physician Staffing	100	77	86	100
		2.83%	Culture of Safety Leadership Structures and Systems	100	82	76	88
In such and Const Managements	17.00%	2.83%	Culture Measurement, Feedback, and Intervention	15	87	93	89
Inpatient Care Management	17.00%	2.83%	Nursing Workforce	100	91	92	97
		2.83%	Hand Hyglene	100	71	83	71
		1.70%	Never Events Policy	100	85	80	76
		4.89%	CLABSI	74	48	43	46
		4.28%	CAUTI	58	51	55	48
Infections	22.00%	3.06%	SSI: Colon	67	50	45	42
		4.89%	MRSA	30	50	52	46
		4.89%	C.Diff.	68	52	34	42
		1.67%	Patient Recovery - Adult	100	75	73	69
		1.67%	Patient Recovery - Pediatric	100	73	72	68
Outpatient Procedures	8.00%	2.00%	Safe Surgery Checklist	29	73	73	61
		1.33%	Medication and Allergy Documentation	44	57	54	47
			Patient Experience (OAS CAHPS)	83	64	65	58



Hospital Safety Grade

- The Hospital Safety Grade is a letter grade that represents a hospital's performance on up to 22 different measures of patient safety (i.e., measure of accidents, injuries, harm, and errors).
- Only general, acute care hospitals are eligible to receive a Hospital Safety Grade.
- While the Hospital Safety Grade is a separate program administered by Leapfrog, it does use some data from the Leapfrog Hospital Survey, in addition to data that is publicly available from CMS.
- For more information on the Leapfrog Hospital Survey measures included in the Hospital Safety Grade, download copy of the 2022 Leapfrog Hospital Survey Overview on the <u>Survey Overview</u> webpage.





Top Hospital

- The highest performing hospitals on the Leapfrog Hospital Survey are recognized annually with the prestigious Leapfrog Top Hospital award.
- Top Hospitals are publicized in a national press announcement and invited to participate in an awards ceremony.
- Hear from 2022 Top Hospital awardees on our <u>website</u>.



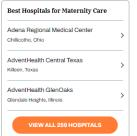


Media Partnership with Money.com



Hospital	NICU Availability	C-Section Rate	High-Risk Delivery

Adena Regional Medical Center Chillicothe, Ohio	No	19.5%	Does Not Apply	N/A	Rural
AdventHealth Central Texas Killeen, Texas	No	19.3%	Does Not Apply	N/A	Urban
AdventHealth GlenOaks Glendale Heights, Illinois	No	19.4%	Does Not Apply	N/A	Urban
AdventHealth Shawnee Mission Shawnee Mission, Kansas	Yes	18.2%	Considerable Achievement	N/A	Urban
AdventHealth Wesley Chapel Wesley Chapel, Florida	No	18.6%	Does Not Apply	1.1%	Urban
AdventHealth Zephyrhills Zephyrhills, Florida	No	16.6%	Does Not Apply	3.3%	Urban
Alamance Regional Medical Center Burlington, North Carolina	No	17.2%	Does Not Apply	1.0%	Urban



Best Hospitals for Bariatric Surgery Baptist Health Medical Center-Little

VIEW ALL 101 HOSPITALS

Best Hospitals for Pediatrics Children's Hospital of Orange County

Orange, California

Rock Little Rock, Arkansas Saline Memorial Hospital Benton, Arkansas Enloe Medical Center Chico, California



Best Hospitals and Surgery Centers





Get Ready for 2023



Documents to Help You Get Started

Request a 16-digit security code at <u>http://www.leapfroggroup.org/survey-materials/get-hospital-security-code</u> Download Survey Materials at <u>http://www.leapfroggroup.org/survey-materials/survey-and-cpoe-materials</u> Download the Scoring Algorithms at <u>https://www.leapfroggroup.org/survey-materials/scoring-and-results</u>



Resources for Hospitals

FREE RESOURCES

- **Help Desk** The Help Desk is staffed from 9:00 a.m. to 5:00 p.m. ET on all regular business days. Help Desk tickets are responded to within 1-2 business days.
- Town Hall Calls Free general information sessions offered at the beginning of each Survey Cycle. Register on our <u>website</u>.
- **Case Studies** Leapfrog has <u>published</u> a number of case studies featuring examples of how hospitals have achieved Leapfrog's standards.
- Leapfrog Survey Binder Available to collect, organize, and record information during the completion of the Survey. Download <u>here</u>.

PAID RESOURCES

- Monthly Webinar Series Held monthly from March to December, the Webinar Series is designed for hospitals that would benefit from a more interactive presentation of Survey materials and information. Each month focuses on a new topic, includes a live Q&A session, and monthly office hours with Leapfrog's Help Desk. More info available <u>here</u>.
- Health System Support Data subscription designed to help Survey coordinators and health system leaders become in-house experts on the Leapfrog Hospital Survey and the Hospital Safety Grade and make it easy to monitor, compare, and analyze your hospitals' Leapfrog Hospital Survey Results, Hospital Safety Grades, and Competitive Benchmarking scores. More info available <u>here</u>.



Thank you for joining us today.

Questions? Contact the Help Desk at https://leapfroghelpdesk.Zendesk.com

